Grace Schools Charter Authority LLC

Authorizing

Dugger Union Community School



Seven Oaks Classical School



Smith Academy for Excellence



Otwell Miller Academy



Grace Schools Charter Authority LLC

Mission: Grace Schools Charter Authority LLC's mission is to provide educational choice by authorizing public charter schools in communities that express a desire for educational alternatives based on need or innovation and by promoting school accountability which impacts academic programs and student achievement.

Grace Schools Charter Authority LLC equips districts with professional standards and best practices to authorize and support quality public charter schools for all Indiana students.

Goals:

- To identify and implement best practices in the charter schools Grace Schools Charter Authority LLC authorizes
- To promote a charter school application process that encourages operational performance and high-level student achievement
- To uphold school autonomy while maintaining strong accountability that monitors charter effectiveness

Grace Schools Charter Authority LLC

Our Schools

School	Grades Served	Established	Model
Dugger Union Community School	K-12	2015	Traditional
Seven Oaks Classical School	K-9	2016	Classical
Smith Academy for Excellence	4-12	2012	Traditional
Otwell Miller Academy	K-5	2017	Traditional

Dugger Union Community School





Dugger Union Community School

ADDRESS

7356 East County Road 50 South Dugger, IN 47848

TELEPHONE

(812) 789-2096

WEBSITE

duggerunionschools.org

Grades Served: K-12

Year Opened: 2015

Final Year in Contract: 2021-2022 (7 year charter)

Total Enrollment: 464 students

School Leaders: Darin Simpson

Stephanie Kinnett

Enrollment Data

Enrollment b	y Grade
Kindergarten	25
Grade 1	30
Grade 2	32
Grade 3	35
Grade 4	25
Grade 5	40
Grade 6	25
Grade 7	40
Grade 8	52
Grade 9	45
Grade 10	45
Grade 11	35
Grade 12	35
TOTAL	464

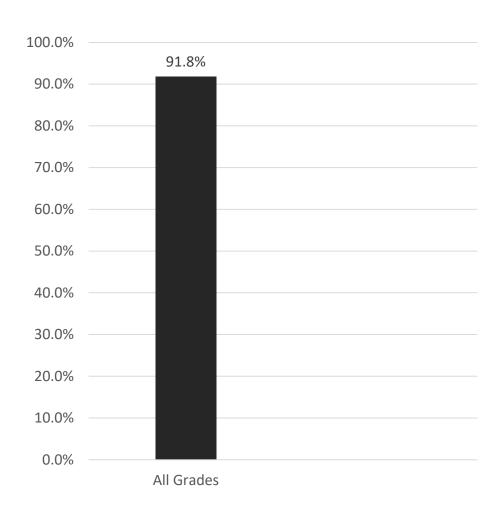
Ethnicity		
Hispanic	14	3%
Multiracial	9	1.9%
White	439	94.6%
American Indian	2	0.3%
Asian	1	0.2%

Meal Pla	n	
Free/ Reduced Price	283	61%
Paid	181	39%


Special Education		
General Education	382	82.7%
Special Education	82	17.7%
English Language		

Learners		
Non-ELL	464	100%
ELL	0	0%

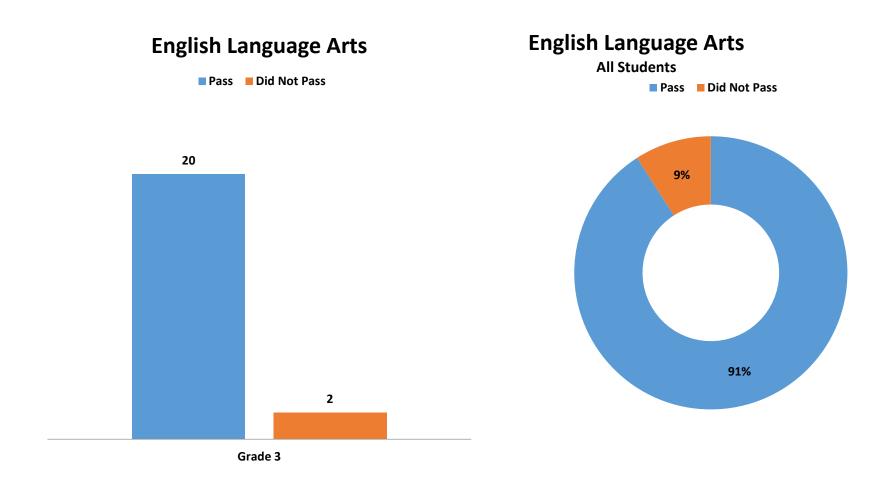
Attendance Rates



ILEARN Results




IREAD 3rd Grade Results



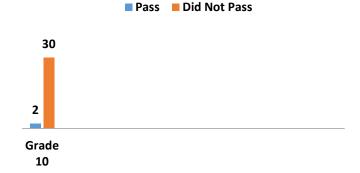
ISTEP+ Grade 10 Results

2018-2019 Academic Year

English Language Arts



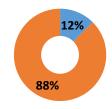
Mathematics



English Language Arts



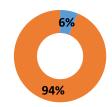




Mathematics

All Students





Student Growth and Improvement

Growth Domain	
Elementary: English/Language Arts	54.9% met or exceeded their annual growth target (for Top 75% of students in these grades). 38.5% met or exceeded their annual growth target (for Bottom 25% of students in these grades). Student median growth in 46 th percentile.
Elementary: Mathematics	31.4% met or exceeded their annual growth target (for Top 75% of students in these grades) 11.5% met or exceeded their annual growth target (for Bottom 25% of students in these grades). Student median growth in 39 th percentile.
High School: English/Language Arts	100 % met or exceeded their annual growth target.
High School: Mathematics	Data suppressed due to small population.

Graduation and Expulsion Rates

2019-2020 Academic Year

Graduation Rate

34 students 82.93%

Core 40 Diplomas: 26 Honors Diplomas: 5 General Diplomas: 3

Dugger Union had 41 seniors and 34 graduated.

Expulsion & Suspension Rates

Expulsions: 6

In School Suspensions: 77

Out of School Suspensions: 33

Safety & Discipline Issues

28 Incidents

College & Career Readiness (CCR)

45.7 % of students achieved CCR

Seven Oaks Classical School





Seven Oaks Classical School

ADDRESS

200 East Association Street Ellettsville, IN 47429

TELEPHONE

(812) 935-5003

WEBSITE

sevenoaksclassical.org

Grades Served: K-8

Year Opened: 2016

Final Year in Contract: 2022-2023 (7 year charter)

Total Enrollment: 387 students

School Leaders: Dr. Stephen Shipp

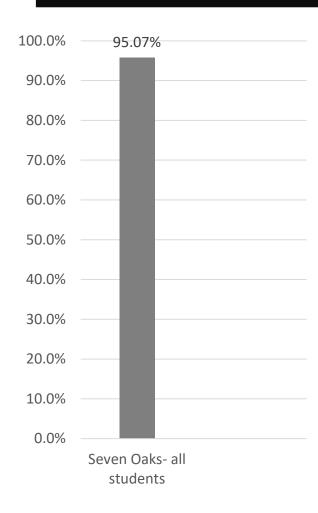
Enrollment Data

Enrollment B	oy Grade
Kindergarten	54
Grade 1	44
Grade 2	50
Grade 3	44
Grade 4	25
Grade 5	45
Grade 6	26
Grade 7	32
Grade 8	25
Grade 9	17
Grade 10	12
Grade 11	13
TOTAL	387

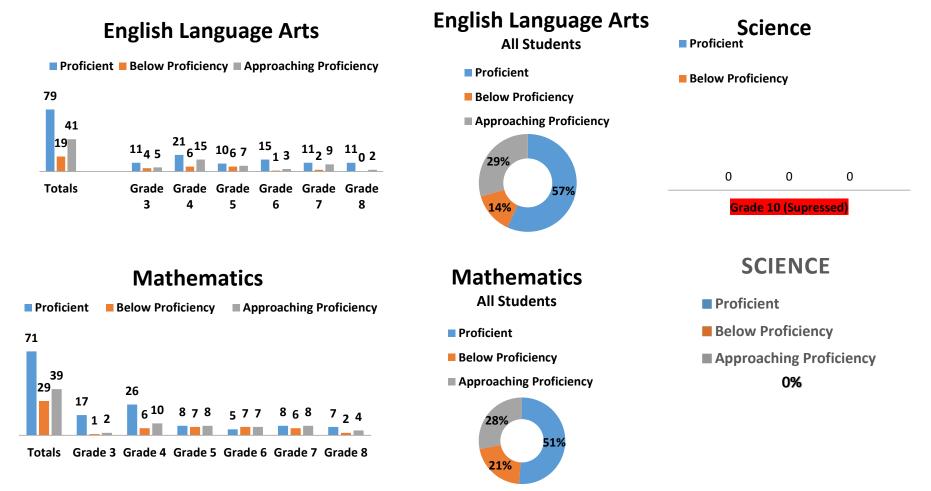
Ethnicity	/	
African American	7	0.2%
Hispanic	11	0.3%
Multiracia	l 18	0.5%
White	290	87%
American Indian	2	0.1%
Asian	5	0.2%
Meal Plan		
Free/ Reduced Price	101 total	26.1%
Paid	286	73.9%

Special Education		
General Education	306	79.1%
Special Education	81	20.9%
English Language Learners		
Non-ELL	387	100%

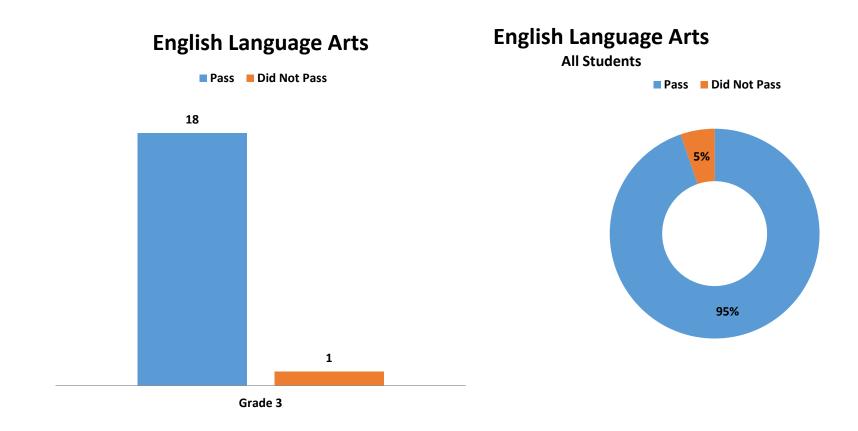
Attendance Rates



ILEARN Results



IREAD 3rd Grade Results



ISTEP+ Grade 10 Results

2018-2019 Academic Year

English Language Arts

■ Pass ■ Did Not Pass

0 0

Grade 10 (Supressed)

Mathematics

■ Pass ■ Did Not Pass

0 0

Grade 10 (Supressed)

Student Growth and Improvement

Growth Domain	
Elementary: English/Language Arts	54.9% met or exceeded their annual growth target (for Top 75% of students in these grades). 38.5% met or exceeded their annual growth target (for Bottom 25% of students in these grades). Student median growth in 46 th percentile.
Elementary: Mathematics	31.4% met or exceeded their annual growth target (for Top 75% of students in these grades). 11.5% met or exceeded their annual growth target (for Bottom 25% of students in these grades). Student median growth in 39 th percentile.
High School: English/Language Arts	100 % met or exceeded their annual growth target. Median growth percentile suppressed.
High School: Mathematics	Data suppressed for due to small population taking test.

Graduation and Expulsion Rates

2019-2020 Academic Year

Graduation Rate

The school did not have high school seniors during the 2018-2019 school year.

Expulsion & Suspension Rates

Expulsions: 0

In School Suspensions: 0

Out of School Suspensions: 21

Safety & Discipline Issues

28 incidents

Smith Academy for Excellence



D Letter Grade

Smith Academy for Excellence

ADDRESS

725 West Washington Boulevard Fort Wayne, IN 46802

TELEPHONE

(260) 579-6939

WEBSITE

http://www.fwsafe.com/

Grades Served: 4-12

Year Opened: 2012

Final Year in Contract: 2023-2024 (5 year charter)

Total Enrollment: 75 students

School Leaders: Corey Smith

Enrollment Data

Enrollment k	y Grade
Grade 4	4
Grade 5	6
Grade 6	5
Grade 7	8
Grade 8	11
Grade 9	10
Grade 10	12
Grade 11	11
Grade 12	8
TOTAL	75

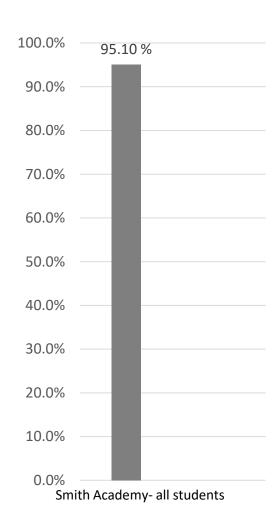
Ethnicity		
African American	29	38.7%
Multiracial	9	12%
White	35	46.7%
Asian	0	0%
Hispanic	2	2.6%

Meal Plan	n	
Free/ Reduced Price	68 total	90.7%
Paid	7	9.3%

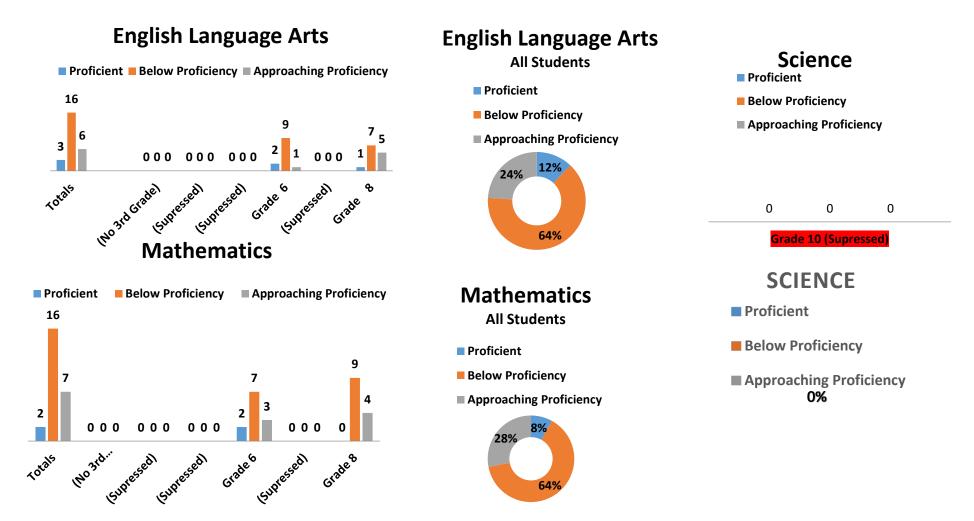
Special Education		
General Education	50	65.3%
Special Education	27	34.7%

English Language Learners		
Non-ELL	74	98.7%
ELL	1	1.3%

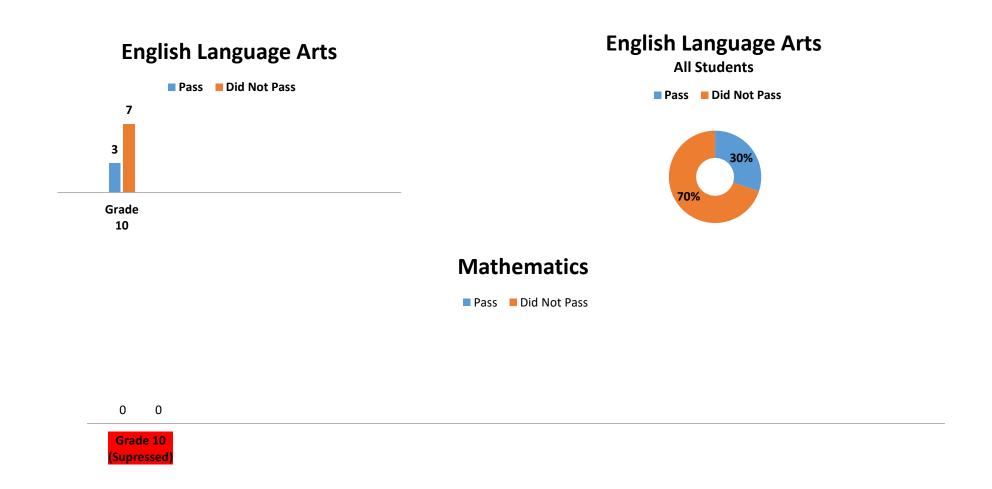
Attendance Rates



ILEARN Results



ISTEP+ Grade 10 Results



Student Growth and Improvement

Growth Domain		
Elementary: English/Language Arts	13.1% met or exceeded their annual growth target (for Top 75% of students in these grades). Data suppressed for Bottom 25% of students in these grades due to small population. Student median growth in 47 th percentile.	
Elementary: Mathematics	6.6% met or exceeded their annual growth target (for Top 75% of students in these grades). Data suppressed for Bottom 25% of students in these grades due to small population. Student median growth in 48 th percentile.	
High School: English/Language Arts	9.5% met or exceeded their annual growth target. Student median growth in 49 th percentile.	
High School: Mathematics	10% met or exceeded their annual growth target. Student median growth in 77 th percentile.	

Graduation and School Environment

2019-2020 Academic Year

Graduation Rate

Suppressed due to small population

Expulsion & Suspension Rates

Expulsions: 6

In School Suspensions: 0

Out of School Suspensions: 31

Safety & Discipline Issues

74 incidents

1 School-related arrests

Otwell Miller Academy



No Letter Grade

Otwell Miller Academy

ADDRESS

9958 East County Road 150 N Otwell, IN

TELEPHONE

(812) 354-0800

WEBSITE

https://www.otwellmilleracademy.school

Grades Served: K-5

Year Opened: 2017

Final Year in Contract: 2023- 2024 (7 year charter)

Total Enrollment: 92 students

School Leaders: Rick Fears

Enrollment Data

Enrollment	by Grade
Grade K	19
Grade 1	20
Grade 2	18
Grade 3	10
Grade 4	18
Grade 5	7
TOTAL	92

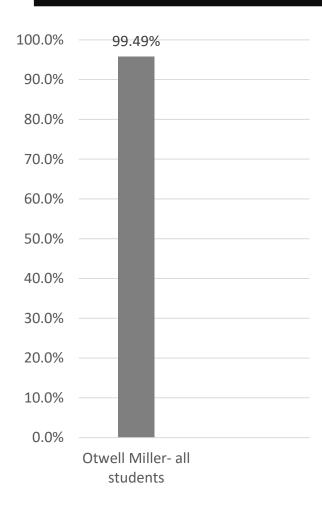
Ethnicity		
Hispanic	0	0%
Multiracial	7	7.6%
White	85	92.4%

Meal Pla	ın	
Free/ Reduced Meals	56	60.9%
Paid	36	39.1%

Special Education		
General Education	74	80.4%
Special Education	18	19.6%

English Language Learners		
Non-ELL	92	100%
ELL	0	0%

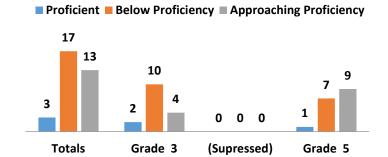
Attendance Rates



ILEARN Results

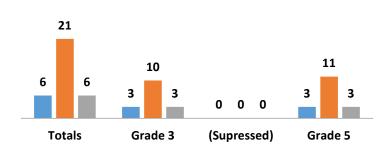
2018-2019 Academic Year

English Language Arts



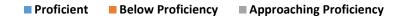
Mathematics

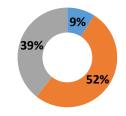
■ Proficient ■ Below Proficiency ■ Approaching Proficiency



English Language Arts

All Students

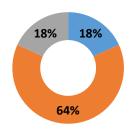




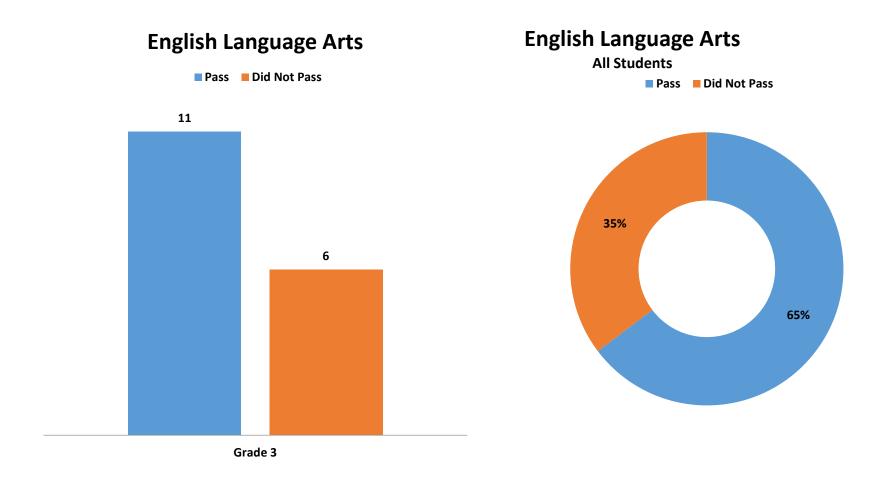
Mathematics

All Students





IREAD 3rd Grade Results



Student Growth and Improvement

Growth Domain	
Elementary: English/Language Arts	8.1% met or exceeded their annual growth target (for Top 75% of students in these grades). Data suppressed or Bottom 25% of students in these grades. Student median growth in 36 th percentile.
Elementary: Mathematics	15.8% met or exceeded their annual growth target (for Top 75% of students in these grades). Data suppressed or Bottom 25% of students in these grades. Student median growth in 48 th percentile.

Graduation and Expulsion Rates

2019-2020 Academic Year

Expulsion & Suspension Rates

Expulsions: 0 In School: 7

Out of School: 1

Safety and Disciplinary Issues

16 incidents

Status of Authorizer's Charter Schools

Status of Schools	
Approved but not yet open	None
Open and Operating	Dugger Union Community Schools (2015) Otwell Miller Academy (Opened Fall 2017) Seven Oaks Classical Schools (2016) Smith Academy for Excellence (2012)
Closed or having a charter that was not renewed	None

Authorizer Expenditures

by Grace Schools Charter Authority, LLC

Administrative Expenditures

School ID	School Name	Membership Dues/Fees	Travel Expenses	Legal Expenses	Consultant Fees	Salary and Benefits	Institutional Support	Total
7952	Dugger Union Community School Corp.	\$231	\$303	\$150				\$684
1114	Seven Oaks Classical School	\$231	\$271	\$150				\$652
0242	Smith Academy for Excellence	\$231	\$0	\$150				\$381
2019	Otwell Miller Academy	\$231	\$0	\$150				\$381
	General Operations and Support Services		\$3,556		\$300	\$76,363*	\$32,574**	\$112,793
	TOTAL	\$924	\$4,130	\$600	\$300	\$76,363	\$32,574	\$114,891

Notes:

^{*} Allocation of one full-time employee salary and benefits

^{**}Allocation of overhead and support services

Authorizer Fees Collected

by Grace Schools Charter Authority, LLC

Administrative Fees Collected									
	School Name	Basic Tuition Support	% Charged	Yearly Administrative Fee					
7952	Dugger Union Community School Corp.	\$3,372,136	3%	\$90,310					
1114	Seven Oaks Classical School	\$2,104,905	3%	\$59,486					
0242	Smith Academy for Excellence	\$623,882	3%	\$14,870					
2019	Otwell Miller Academy	\$611,478	3%	\$16,268					
	TOTAL	\$6,712,401		\$180,934					

Note: The 3% charge for the yearly administrative fee was reduced.

Contact Information

at Grace College:

Dr. Tim Ziebarth charterschools@grace.edu

Miss Sarah Tillman charterschools@grace.edu

Mrs. Melissa Chappell charterschools@grace.edu

at Dugger Union Community School:

Mr. Darin Simpson dsimpson@duggerunionschools.org

Mrs. Stephanie Kinnett skinnett@duggerunionschools.org

at Seven Oaks Classical School:

Dr. Stephen Shipp stephen.shipp@sevenoaksclassical.org

at Smith Academy for Excellence:

Mr. Corey Smith corey@fwsafe.com

at Otwell Miller Academy:

Mr. Rich Padgett rpadgett@oma.school